Code Generation & Parameter Passing

Lecture Outline

- 1. Allocating temporaries in the activation record
 - Let's optimize our code generator a bit
- 2. A deeper look into calling sequences
 - Caller/Callee responsibilities
- 3. Parameter passing mechanisms
 - Call-by-value
 - Call-by-reference
 - Call-by-value-result
 - Call-by-name
 - Call-by-need

Extra Material in the Appendix (not covered in lecture)

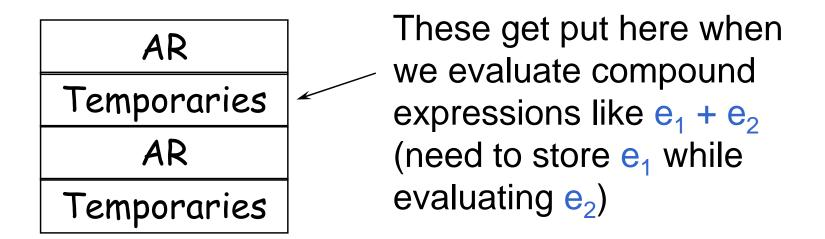
- 4. Code generation for OO languages
 - Object memory layout
 - Dynamic dispatch
- 5. Code generation of data structure references
 - Address calculations
 - Array references
- 6. Code generation for logical expressions
 - Short-circuiting

An Optimization: Temporaries in the Activation Record

Topic 1

Review

- The stack machine has activation records and intermediate results interleaved on the stack
- The code generator must assign a location in the AR for each temporary



Review (Cont.)

- Advantage: Simple code generation
- Disadvantage: Slow code
 - Storing/loading temporaries requires a store/load and \$sp adjustment

An Optimization

- Idea: Predict how \$sp will move at run time
 - Do this prediction at compile time
 - Move \$sp to its limit, at the beginning
- The code generator must statically assign a location in the AR for each temporary

Improved Code

Old method

```
cgen(e_1 + e_2) =
  cgen(e_1)
  sw $a0 0($sp)
  addiu $sp $sp -4
  cgen(e_2)
  Iw $t1 4($sp)
  add $a0 $t1 $a0
  addiu $sp $sp 4
```

New idea

$$cgen(e_1 + e_2) = cgen(e_1)$$

$$sw $a0 ?(\$fp)$$

$$statically$$

$$cgen(e_2) \qquad allocate$$

$$lw $t1 ?(\$fp)$$

$$add $a0 $t1 $a0$$

Example

- What intermediate values are placed on the stack?
- How many slots are needed in the AR to hold these values?

How Many Stack Slots?

- Let NS(e) = # of slots needed to evaluate e
 - Includes slots for arguments to functions
- E.g: $NS(e_1 + e_2)$
 - Needs at least as many slots as $NS(e_1)$
 - Needs at least one slot to hold e_1 , plus as many slots as NS(e_2), i.e. $1 + NS(e_2)$
- Space used for temporaries in e_1 can be reused for temporaries in e_2

The Equations for the "Mini Bar" Language

```
\begin{split} \text{NS}(e_1 + e_2) &= & \max(\text{NS}(e_1), 1 + \text{NS}(e_2)) \\ \text{NS}(e_1 - e_2) &= & \max(\text{NS}(e_1), 1 + \text{NS}(e_2)) \\ \text{NS}(\text{if } e_1 = e_2 \text{ then } e_3 \text{ else } e_4) &= \\ & & \max(\text{NS}(e_1), 1 + \text{NS}(e_2), \text{NS}(e_3), \text{NS}(e_4)) \\ \text{NS}(\text{f}(e_1, \dots, e_n)) &= \\ & & \max(\text{NS}(e_1), 1 + \text{NS}(e_2), 2 + \text{NS}(e_3), \dots, (n-1) + \text{NS}(e_n), n) \\ \text{NS}(\text{int}) &= & 0 \\ \text{NS}(\text{id}) &= & 0 \end{split}
```

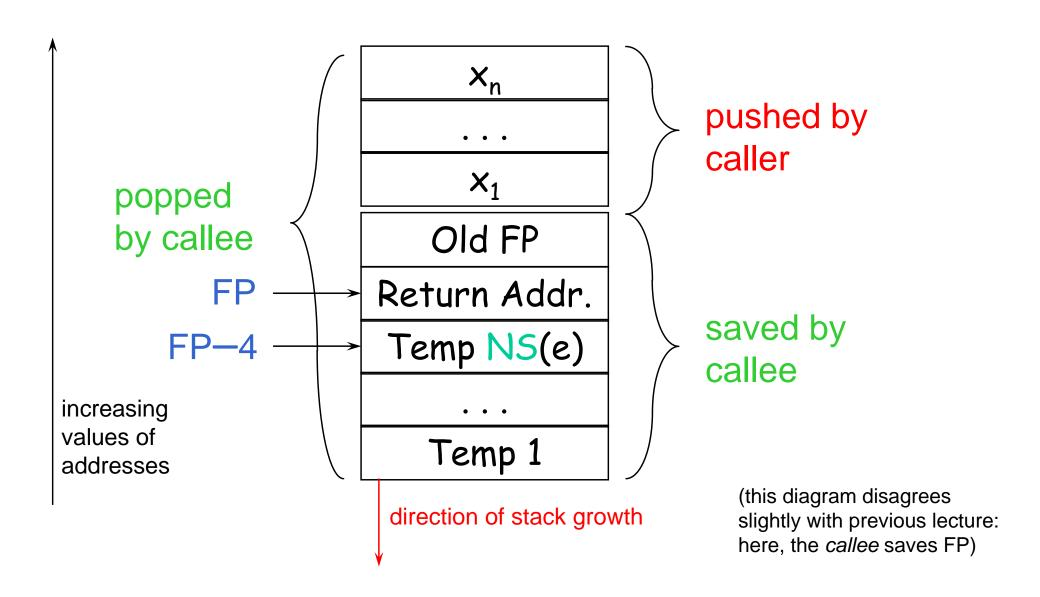
Rule for $f(e_1, ..., e_n)$: Each time we evaluate an argument, we put it on the stack

The Revised Activation Record

- For a function definition $f(x_1,...,x_n)$ begin e end the AR has 2 + NS(e) elements
 - Return address
 - Frame pointer
 - NS(e) locations for intermediate results

 Note that f's arguments are now considered to be part of its caller's AR

Picture: Activation Record



Revised Code Generation

 Code generation must know how many slots are in use at each point

 Add a new argument to code generation: the position of the next available slot

Improved Code

Old method

```
cgen(e_1 + e_2) =
  cgen(e_1)
  sw $a0 0($sp)
  addiu $sp $sp -4
  cgen(e<sub>2</sub>)
  lw $t1 4($sp)
  add $a0 $t1 $a0
  addiu $sp $sp 4
```

New method

```
cgen(e_1 + e_2, \underline{ns}) =

cgen(e_1, \underline{ns}) \stackrel{\text{compile-time}}{\text{prediction}}

sw $a0 \underline{ns}($fp)

static \stackrel{\text{allocation}}{\text{allocation}}

cgen(e_2, \underline{ns+4})

lw $t1 \underline{ns}($fp)

add $a0 $t1 $a0
```

Notes

- The slots for temporary values are still used like a stack, but we predict usage at compile time
 - This saves us from doing that work at run time
 - Allocate all needed slots at start of a function

Exerc. Write some code which runs slower after performing the optimization just presented

- Hint: Think about memory usage (& caches, etc.)

A Deeper Look into Calling Sequences

Topic 2

Handling Procedure Calls and Returns

Calling sequence: a code sequence that sets up a procedure call

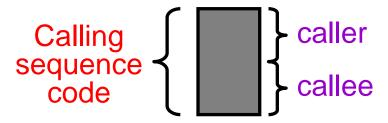
- allocates an activation record (model-dependent)
- loads actual parameters
- saves machine state (return address, etc.)
- transfers control to callee

Return sequence: a code sequence that handles the return from a procedure call

- deallocates the activation record
- sets up return value (if any)
- restores machine state (stack pointer, PC, etc.)

Calling Sequences: Division of Responsibilities

 The code in a calling sequence is often divided up between the caller and the callee



- If there are m calls to a procedure, the instructions in the caller's part of the calling sequence are repeated m times, while the callee's part is repeated exactly once
 - This suggests that, for smaller code size, we should try to put as much of the calling sequence as possible in the callee
 - However, it may be possible to carry out more callspecific optimization by putting more of the code into the caller instead of the callee

Calling Sequences: Layout Issues

General rule of thumb:

Fields that are fixed early, are placed near the middle of the activation record

- The caller has to evaluate the actual parameters, and retrieve the return value
 - these fields should be located near the caller's activation record
- The callee has to fill in machine status fields so that the callee can restore state on return
 - the caller should have easy access to this part of the callee's activation record

Calling/Return Sequences: Typical Actions

Typical calling sequence:

- 1. caller evaluates actuals; pushes them on the stack
- 2. caller saves machine status on the stack (in the callee's AR) and updates the stack pointer
- 3. caller transfers control to the callee
- 4. callee saves registers, initializes local data, and begins execution

Typical return sequence:

- 1. callee stores return value in the appropriate place
- 2. callee restores registers and old stack pointer
- 3. callee branches to the return address

Example Activation Record: The SPARC

Registers

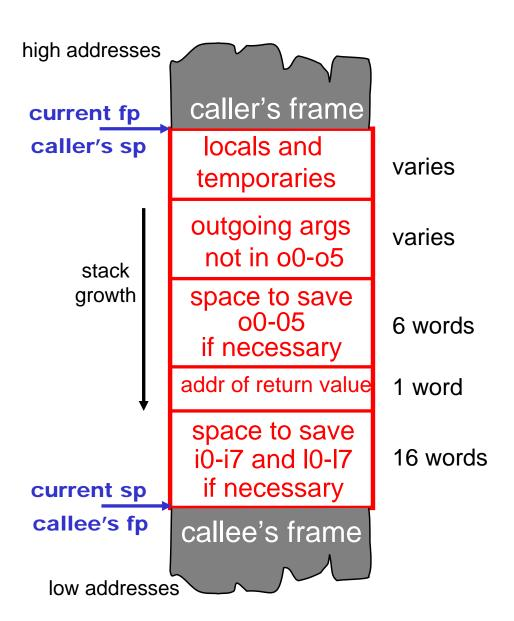
g0-g7 global registers

00-07 outgoing args

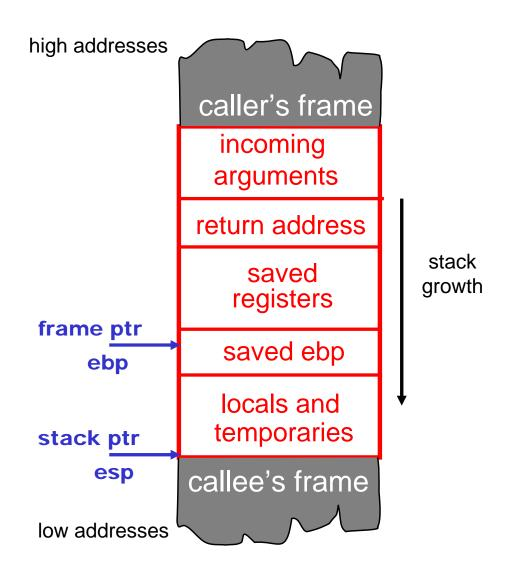
10-17 local registers

i0-i7 incoming args

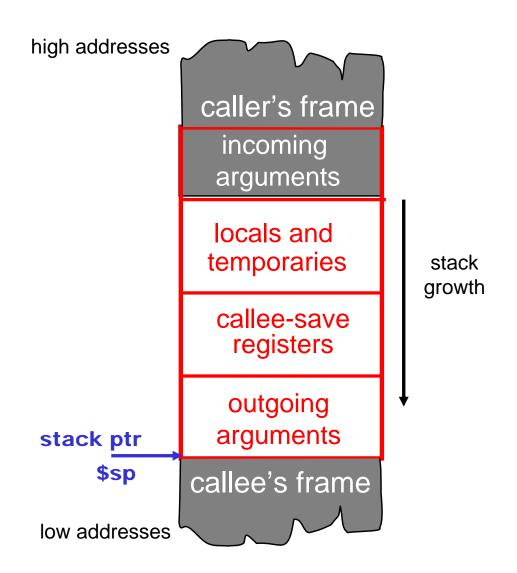
function return address caller's o7/callee's i7



Example Activation Record: Intel x86



Example Activation Record: MIPS R3000



Parameter Passing Mechanisms

Topic 3

Parameter Passing Mechanisms

- There are many semantic issues in programming languages centering on when values are computed and the scopes of names
 - Evaluation is the heart of computation
 - Names are most primitive abstraction mechanism
- We will focus on parameter passing
 - When are arguments of function calls evaluated?
 - What are formal parameters bound to?

Parameter Passing Mechanisms (Cont.)

First, an issue not discussed much...

Order of argument evaluation

- "Usually" not important for the execution of a program
- However, in languages that permit side-effects in call arguments, different evaluation orders may give different results

e.g. a call f(++x,x) in C

A "standard" evaluation order is then specified
 C compilers typically evaluate their arguments right-to-left.
 Why?

Call-by-value

C uses call-by-value everywhere (except macros...) Default mechanism in Pascal and in Ada

```
callByValue(int y)
    y = y + 1;
                              output:
    print(y);
                                x = 42
                                y = 43
                                x = 42
main()
                                      x's value does not
                                      change when y's
     int x = 42;
                                      value is changed
    print(x);
     callByValue(x);
    print(x);
```

Call-by-reference

Available in C++ with the '&' type constructor (and in Pascal with the var keyword)

```
callByRef(int &y)
    y = y + 1;
                           output:
    print(y);
                             x = 42
                             y = 43
                             x = 43
main()
                                   x's value changes
                                   when y's value
     int x = 42;
                                   is changed
    print(x);
     callByRef(x);
    print(x);
```

Call-by-reference can be faked with pointers

```
C++:
  callByRef(int &y)
                               fakeCallByRef(int *y)
                                   *y = *y + 1;
      y = y + 1;
                                   print(*y);
      print(y);
                                               must explicitly
                                               pass the address
  main()
                              main()
                                               of a local variable
                                   int x = 42;
       int x = 42;
      print(x);
                                   print(x);
       callByRef(x);
                                   fakeCallByRef(&x);
      print(x);
                                   print(x);
```

Pointers to fake call-by-reference (cont.)

- It's not quite the same
 - A pointer can be reassigned to point at something else; a C++ reference cannot
- The pointer itself was passed by value
- This is how arrays (they are implicitly pointers) and structures are passed in C

Call-by-value-result

Available in Ada for in out parameters (code below in C syntax)

```
callByValueResult(int y, int z)
    y = y + 1; z = z + 1;
                                     output:
    print(y); print(z);
                                       x = 42
                                       y = 43
                                       z = 43
main()
                                       x = 43
    int x = 42;
                                             Note that x's value
    print(x);
                                             is different from both
    callByValueResult(x, x);
                                             using call-by-value
    print(x);
                                             and call-by-reference
```

What about Java?

- Primitive types (int, boolean, etc.) are always passed by value
- Objects are not quite -by-value nor -by-reference:
 - If you reassign an object reference, the caller's argument does not get reassigned (like -by-value)
 - But if the object referred-to is modified, that modification is visible to the caller (like -by-reference)
- It's really ordinary call-by-value with pointers, but the pointers are not syntactically obvious

Implementing Parameter Passing

<u>Call-by-value</u> (easy, no special compiler effort)

The arguments are evaluated at the time of the call and the value parameters are copied and either

- behave as constant values during the execution of the procedure (i.e., cannot be assigned to as in Ada), or
- are viewed as initialized *local* variables (in C or in Pascal)

Call-by-reference

The arguments must have allocated memory locations
The compiler passes the address of the variable, and
the parameter becomes an *alias* for the argument
Local accesses to the parameter are turned into
indirect accesses

Implementing Parameter Passing (Cont.)

Call-by-value-result

The arguments are evaluated at call time and the value parameters are copied (as in call-by-value) and used as a local variables

The final values of these variables are copied back to the location of the arguments when the procedure exits (note that the activation record cannot be freed by the callee!)

Issues left unspecified:

- the order in which the results are copied back
- whether the locations of the arguments are calculated only on entry and stored, or whether they are recalculated on exit

Call-by-name

- Whole different ballgame: it's like passing the text of the argument expression, unevaluated
 - The text of the argument is viewed as a function in its own right
 - Also passes the environment, so free variables are still bound according to rules of static scoping
- The argument is not evaluated until it is actually used, inside the callee
 - Might not get evaluated at all!
- An optimized version of call-by-name is used in some functional languages (e.g. Haskell, Miranda, Lazy-ML) under the names lazy evaluation (or call-by-need)

Call-by-name example (in "C++ Extra")

```
code + environment
                                 (env has just 'x' here)
callByName(int closure y)
  print(y);
  print(y);/
                    \Rightarrow print(\underline{x} = \underline{x} + 1)
                                                 output:
                                                   x = 42
                                     both evals
main()
                                     have side
                                     effects
                                                   x = 44
   int x = 42;
  print(x);
  callByName( [[x = x+1]]);
                                                 x's value changes
  print(x);
                                                 when y is evaluated
                                  closure
```

Code Generation for OO Languages

Topic 4 (probably not covered in lecture)

Object Layout

- Object-Oriented (OO) code generation and memory layout
- OO Slogan: If C (child) is a subclass of P (parent), then an instance of class C can be used wherever an instance of class P is expected
- This means that P's methods should work with an instance of class C

Two Issues

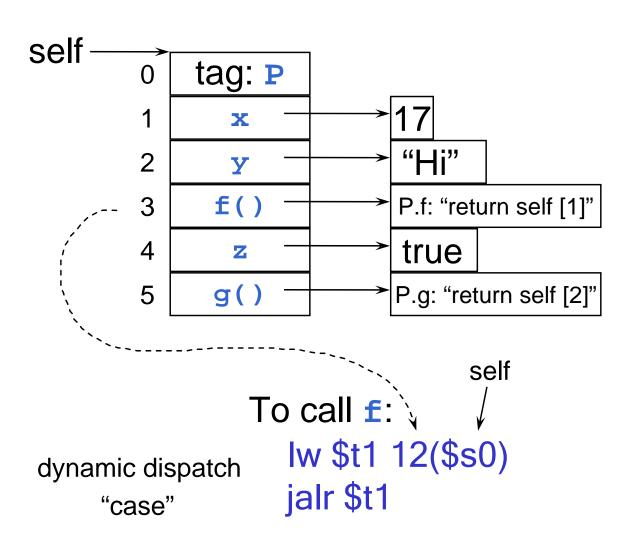
· How are objects represented in memory?

How is dynamic dispatch implemented?

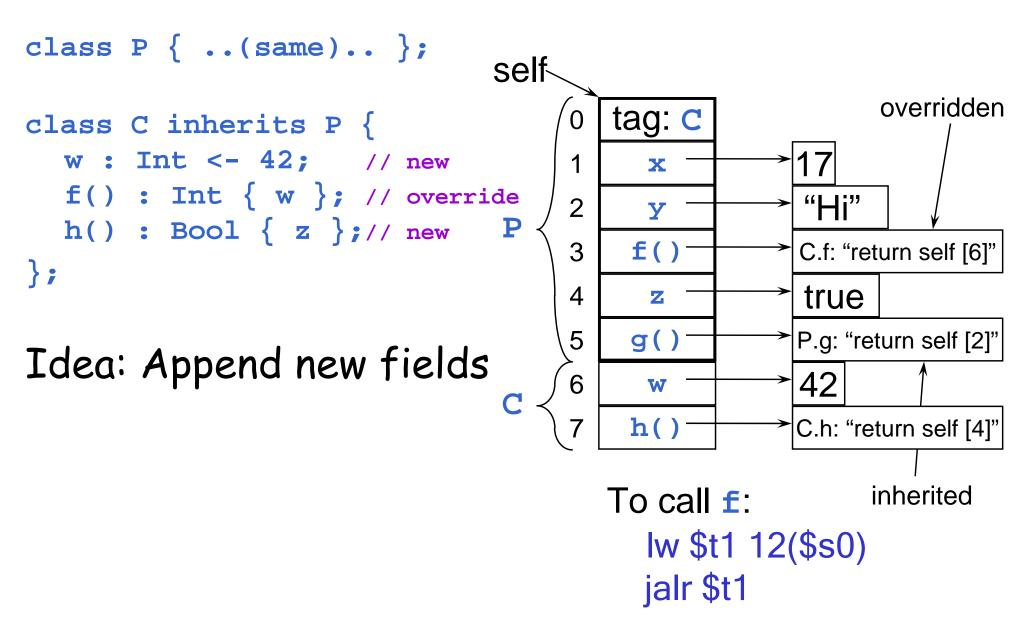
Object Representation

```
class P {
    x : Int <- 17;
    y : String <- "Hi";
    f() : Int { x };
    z : Bool <- true;
    g() : String { y };
};</pre>
```

- Why method pointers?
- Why the tag?



Subclass Representation



Subclasses (Cont.)

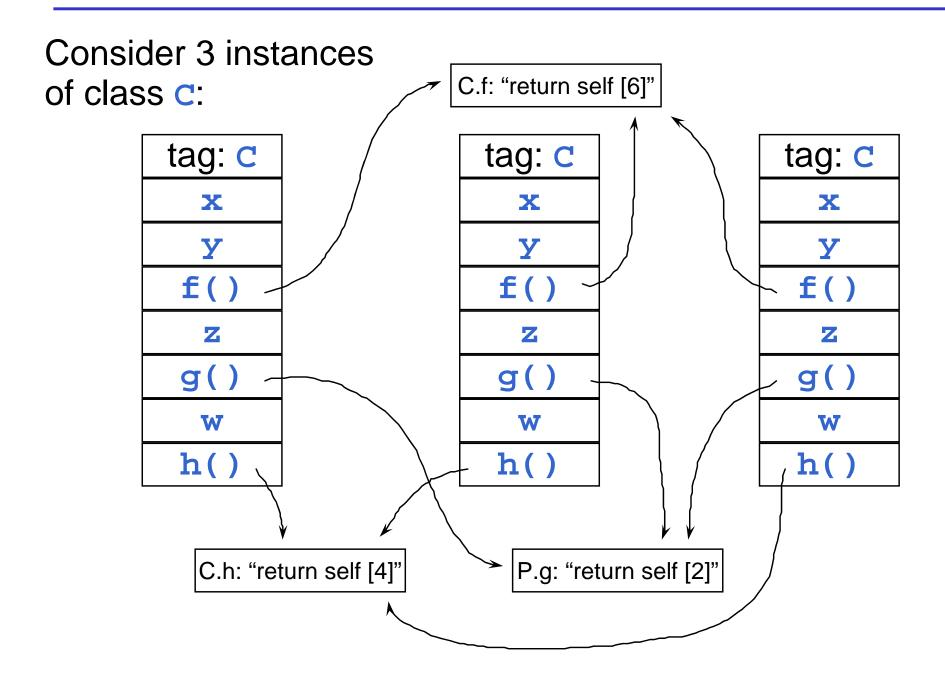
- The offset for an attribute is the same in a class and all of its subclasses
 - Any method for an A_1 can be used on a subclass A_2
- Consider layout for $A_n < ... < A_3 < A_2 < A_1$

Header		A ₁ object	What about
A ₁ attrs		A ₂ object multiple inheritanc A ₃ object	•
A ₂ attrs			inneritance?
A ₃ attrs	-		
	•		

What's the point?

- Simple
 - Just append subclass fields
- Efficient
 - Code can ignore dynamic type just act as if it is the static type
- Supports overriding of methods
 - Just replace the appropriate dispatch pointers
- We implement type conformance (compile-time concept) with representation conformance (run-time concept)

An Optimization: Dispatch Tables



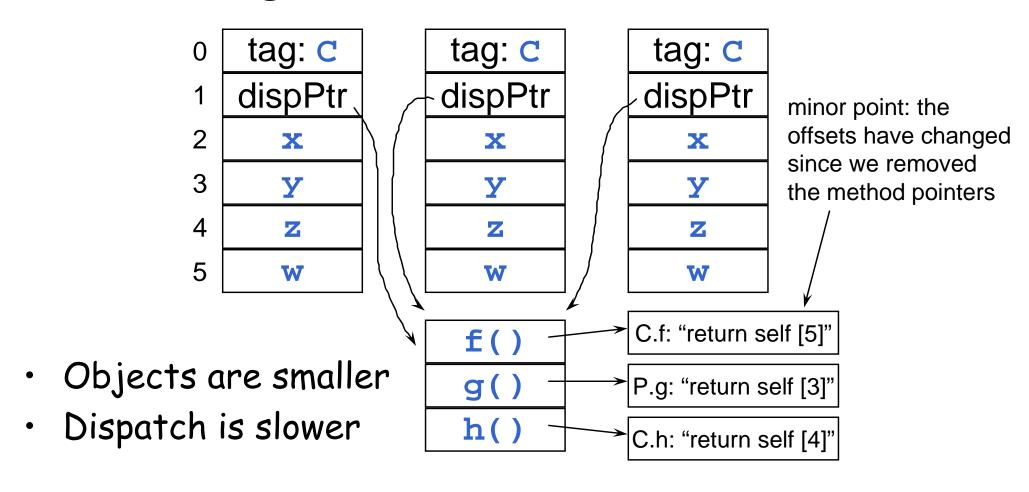
Observation

 Every instance of a given class has the same values for all of its method pointers

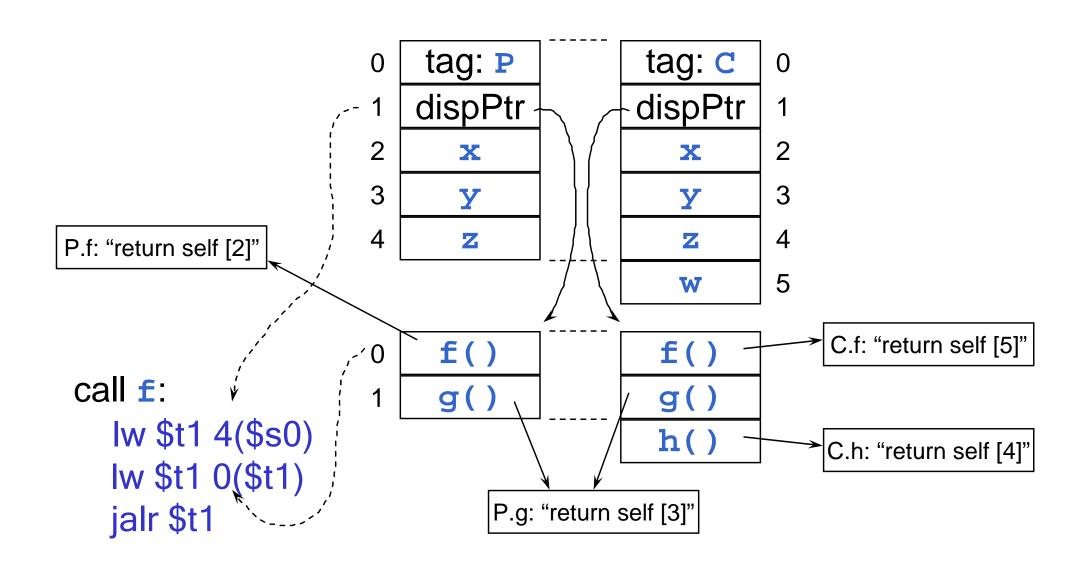
- Space optimization: Put all method pointers for a given class into a common table, called the "dispatch table"
 - Each instance has a pointer to the dispatch table

Picture with Dispatch Table

Consider again 3 instances of C:

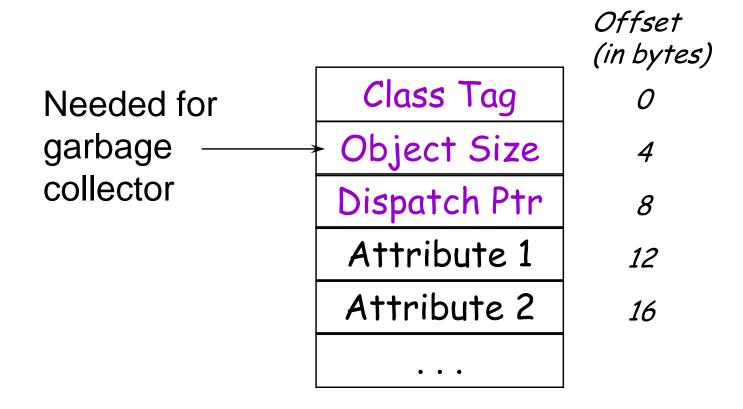


Subclassing, again



Real Object Layout

 Actually, the first 3 words of objects contain header information:



Summary of Dispatch Tables

Pulled method pointers out, into separate table

- Makes objects smaller
- Makes (dynamic) dispatch slower

Q: Why don't we do this for attributes?

Exerc. Write some code that is <u>slower</u> with dispatch tables (instead of embedded method pointers)

Exerc. Write some code that is <u>faster</u> with dispatch tables